TWO-PIECE BALL VALVES

H-700 SERIES





FEATURES

VALVES & ACTUATORS

- Certified for ISO 15848-1 :2006(E)
- Blow-out Proof Stem
- Stainless Steel Constructions
- Locking Handle in On and Off positions
- MAWP 2000 psi (137 Barg)
- MAWT 400°F (204°C)
- Flow coefficient (Cv) 1.25 to 17.35
- Size range: 1/4" to 1" or 6mm to 25mm

GENERAL

The H-700 Series is a moderate-pressure ball valve for general service.

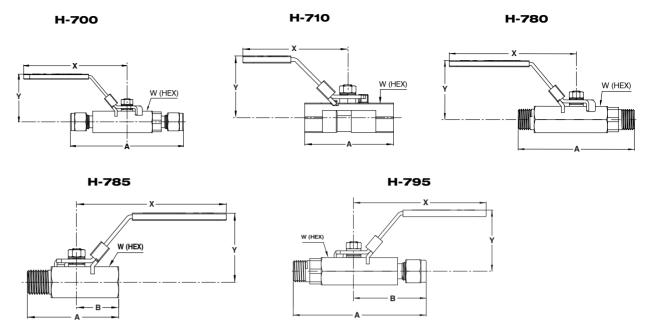
These valves are compact in size and structure.

They have relatively large ports for a high flow, tight shutoff, a long-life service, and a low operating torque.

The H-700 Series can be used for bi-directional flow in a fully open or fully closed position only.

The series is rated to a max. of 2000 psig (135 bar) and performs as on/off service.

	Components	Qty	Material
	Nut	1	St.St.304
	Spring Washer	1	St.St.304
	Handle	1	St.St.304
	Locking Device	1	St.St.304
,	Belleville Washer	1	St.St.304
6	Flat Washer	1	St.St.304
•	Stem Packing	1	PTFE
	Stem Seal	1	PTFE
	Stem	1	St.St.316
)	Body	1	St.St.316
ı	Ball	1	St.St.316
2	Seat	2	Modified PTFE
3	Gasket	1	PTFE
4	End	1	St.St.316
15	Front Ferrule	2	St.St.316
16	Back Ferrule	2	St.St.316
17	Nut LET-LOK®	2	St.St.316
	17		



Drawings are for referance only.

STANDARD CONFIGURATION DIMENSIONS																
End Connec	End Connection		Body Material	Cv	Oriffice		A		В		х		Y		W (HEX)	
Туре	Size				mm	inch	mm	inch	mm	inch	mm	inch	mm	inch	mm	inch
	1/4	H-700	ASTM A276 Gr.316	1.25	4.8	0.19	90	3.54			82	3.23	38	1.5	17	
Fractional	3/8			2.5	7.2	0.28	90	3.54			82	3.23	40	1.57	21	
Let-Lok®	1/2		ASTM A351 Gr.CF8M	9.25	9.2	0.36	95.3	3.75			82	3.23	40.7	1.6	25	
Tube Fittings	3/4			12.65	12.5	0.49	113.4	4.46			82	3.23	44.5	1.75	32	
	1			17.35	15	0.59	129.6	5.1			102	4.02	50	1.97	38	
	6MM	H-700	ASTM A276 Gr.316	1.25	4.8	0.19	90	3.54			82	3.23	38	1.5	17	
Metric	8MM			1.35	4.8	0.19	90	3.54			82	3.23	40	1.57	17	
Let-Lok®	10MM			2.6	7.2	0.28	90	3.54			82	3.23	40	1.57		13/16
Tube Fittings	12MM		ASTM A351 Gr.CF8M	9.25	9.2	0.36	95.3	3.75			82	3.23	40.7	1.6	25	
	25MM			17.35	15	0.59	129.6	5.1			102	4.02	50	1.97	38	
	1/4	H-710	ASTM A351 Gr.CF8M	1.35	5	0.2	50	1.97			67	2.64	47	1.85	16.5	
	3/8			2.6	7	0.28	60	2.36			67	2.64	49	1.93		13/16
Female NPT	1/2			9.25	9	0.35	75	2.95			82.5	3.25	42.9	1.69	25	
	3/4			12.65	12.5	0.49	59	2.32			85	3.35	44	1.73	32	
	1			17.35	15	0.59	71	2.8			102	4.02	50	1.97	41	
	1/4	H-780	ASTM A276 Gr.316	1.35	5	0.2	75.0	2.95			82	3.23	38	1.5	17	
Male NPT	3/8			2.5	7	0.28	75.0	2.95			82	3.23	40	1.57	21	
	1/2		ASTM A351 Gr.CF8M	9.25	9.2	0.36	75.0	2.95			82	3.23	40.7	1.6	25	
	1/4	H-785	ASTM A276 Gr.316	1.35	5	0.2	50	1.97	24.85	0.98	82	3.23	38	1.5	17	
Male to Female NPT	1/2		ASTM A351 Gr.CF8M	9.25	9	0.35	70	2.95	37.5	1.47	82	3.23	56.6	2.23	27	
INP I	1			17.35	15	0.59	90	3.54	45.5	1.79	102	4.02	53	2.09		1-3/4
	1/4	H-795	ASTM A351 Gr.CF8M	1.25	5	0.2	70.15	2.76	45.0	1.77	82	3.23	38	1.5	17	
Male NPT	3/8			2.5	7	0.28	82.3	2.99	45.0	1.77	82	3.23	40	1.57	21	
to Let-Lok®	1/2			9.25	9.2	0.36	85	3.35	47.7	1.88	82	3.23	40.7	1.6	25	
Tube Fittings	3/4			12.65	12.5	0.49	104.66	4.12	56.7	2.23	82	3.23	44.5	1.75	32	
	1			17.35	15	0.59	117.4	4.62	64.8	2.55	102	4.02	50	1.97	38	

Dimensions are for reference only, and are subject to change without notice.

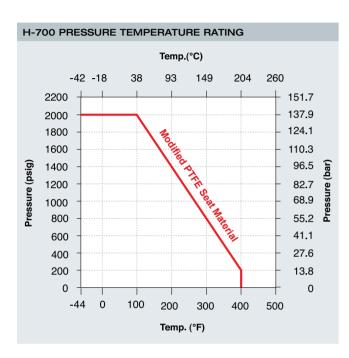


CLEANING & PACKAGING

Every H-700 series ball valve is cleaned in accordance with Standard Cleaning and Packaging (procedure 8184). Oxygen Clean & Lubricant Free Cleaning and packaging, in accordance with Special Cleaning and Packaging (procedure 8185), is available as an option. Lubricant free cleaned valves have significantly higher actuation torque.

TESTING

The H-700 design has been tested for Burst and Proof. Standard testing for each H-700 valve includes testing with nitrogen at 80 &1000 psig. Each valve is tested for leakage through the shell, packing and ball seats. The maximum allowable leakage across the ball seats is 0.1 std cc/min.



SEAT MATERIAL CHARACTERISTICS

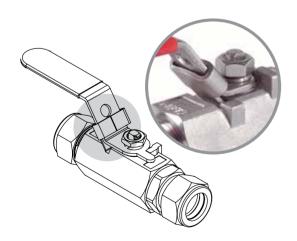
Modified PTFE-(PFA and PTFE composite)-Color: Bright white. Modified PTFE is an excellent seat material for purity applications and has a very low residual material during operation. It has a lower deformation ratio than PTFE, but a higher pressure and temperature rating. Chemical resistance is equal to PTFE material.

PACKING ADJUSTMENT

Due to the varied service applications of the valve, packing adjustment may occasionally be necessary. Packing is factory adjusted to 1000 psig service. Initial packing adjustment is recommended after installation and prior to start-up. Please find more information on H-700 under the installation instructions.

HAM-LET Ball Valves are designed to be operated in the fully closed or fully open position.

LOCKING DEVICE MECHANISM



H-700 SERIES ORDERING INFORMATION **OPTIONAL** H-7 00 1/4 Valve Series **End Connection** Operation Type Valve Type **End Connection Type** 00 - LET-LOK® End L - LET-LOK® Tube Fitting 6 MM LD Locking Device* 1/4 10 - Female End N - Threaded NPT 8 MM **BH** Butterfly handle **HL** - One-Lok Tube Fittings 1/2 10 MM 80 - Male End * Note: LD is standard R - ISO Tapered 3/4 **12** MM for Lever Handle 85 - Male to Female End G - ISO Parallel 25 MM 95 - Male to LET-LOK® End NL - NPT to LET-LOK® Treatment Other end connections are Body and Ends Material **Seat Material** BLANK - Standard Cleaning & available upon request. Passivation T - Modified PTFE - St.St. 316 - Oxygen Clean - Lubricant Free

ORDERING INFORMATION FOR SPARE KITS

Valve Type	End Connection Size	Seal Kit* Order No.	Handle Kit** Order No.				
H-700	1/4" , 6mm	Z-700-SK-1/4-T	Z-700-HK-1/4-LH				
	3/8", 8mm,10mm	Z-700-SK-3/8-T	Z-700-HK-3/8-LH				
	1/2" , 12mm	Z-700-SK-1/2-T	Z-700-HK-1/2-LH				
	3/4"	Z-700-SK-3/4-T	Z-700-HK-3/4-LH				
	1" , 25mm	Z-700-SK-1"-T	Z-700-HK-1"-LH				
H-710	1/4"	Z-710-SK-1/4-T	Z-710-HK-1/4-LH				
	3/8"	Z-710-SK-3/8-T	Z-710-HK-3/8-LH				
	1/2"	Z-710-SK-1/2-T	Z-710-HK-1/2-LH				
	3/4"	Z-710-SK-3/4-T	Z-710-HK-3/4-LH				
	1"	Z-710-SK-1"-T	Z-710-HK-1"-LH				
H-780	1/4"	Z-700-SK-1/4-T	Z-700-HK-1/4-LH				
	3/8"	Z-700-SK-3/8-T	Z-700-HK-3/8-LH				
	1/2"	Z-700-SK-1/2-T	Z-700-HK-1/2-LH				
H-795	1/4"	Z-700-SK-1/4-T	Z-700-HK-1/4-LH				
	3/8"	Z-700-SK-3/8-T	Z-700-HK-3/8-LH				
	1/2"	Z-700-SK-1/2-T	Z-700-HK-1/2-LH				
H-785	1/4"	Z-710-SK-1/4-T	Z-710-HK-1/4-LH				
	1/2"	Z-710-SK-1/2-T	Z-710-HK-1/2-LH				

^{*} The kit includes gaskets, seats, stem packing and stem seal.

Warning!

The system designer and user have the sole responsibility for selecting products suitable for their special application requirements, ensuring their safe and trouble-free installation, operation, and maintenance. Application details, material compatibility and product ratings should all be considered for each selected product. Improper selection, installation or use of products can cause property damage or personal injury.

H-700. Rev.10. June 2015



VALVES & ACTUATORS

^{**} The kit includes Handle, Spring washer, Handle nut, Ball and Stem

