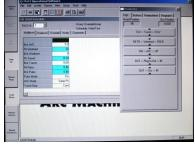
# **MODEL 415 WDR**

## PROGRAMMABLE MULTI-FUNCTION **WELD POWER SUPPLY**



State-of-the-Art Technology with Unparalleled Flexibility and Capability





M415 WDR Program Execution Screen

The Model 415 WDR is an all-in-one computer controlled GTAW power supply. It is primarily designed to work with AMI's orbital and fixed automation weld heads. The Model 415 WDR power supply can control third party positioners and welding manipulators.



The Model 415 WDR incorporates a powerful automation controller designed to meet the challenges of the most demanding welding applications. The Model 415 WDR is operated by an industrial computer programmed via a large 12" touch screen or keyboard. The intuitive graphical user interface (GUI) makes programming easy using standard welding industry terminology and clearly organized input fields.

#### **Input Power**

200 - 575 VAC Service, 3-phase 50/60 Hz

#### **Weld Current**

5 - 400A 100% Duty Cycle

#### I/O Devices

2 USB ports RS232 serial interface Data acquisition output Ethernet over fiber optic

#### **Memory Capacity**

1000+ weld programs

### **Water Cooler**

Included

#### Weight

710 lbs. (325 kg)

#### WDR (Weld Data Recording)

Standard; recording and saving of weld data; exporting to a storage device in native or other formats; saving weld project data records as a single file.

#### **Dimensions**

39" x 26" x 36" (990 mm x 660 mm x 915 mm)



50/60 Hz

400 **AMPS** @ 100%



## **MODEL 415 WDR** PROGRAMMABLE MULTI-FUNCTION WELD POWER SUPPLY

#### STANDARD HARDWARE



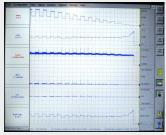
The Model 415 WDR power supply has many standard hardware and software features. The power supply contains all the hardware and control elements of a welding automation cell in a highly integrated compact package. It can easily be switched between orbital and fixed automation applications.



- · Computer controlled, solid state, pulsed, and air cooled GTAW inverter
- 12" touch screen graphical user interface (GUI) to display all weld data
- High capacity, programmable memory for storage of weld schedule information
- Current servo plus 4 Standard Closed Loop velocity servos
- 2 programmable auxiliary outputs for Hot Wire and travel control
- Integrated water cooler for welding torch and weld head cooling
- 2 USB and 1 Ethernet ports
- Full function remote pendant
- · HF or Lift Start arc initiation
- Data streaming output via RS232
- Parallel printer connector
- · Compact size keyboard

#### OPTIONAL HARDWARE





**Data Acquisition Module** 

- 4 closed loop motor servos
- 8 open loop motor drives for positioning and job functions
- High resolution, digital remote vision systems
- · Auxiliary water cooler for cameras
- Digital data acquisition module or chart recorder
- Remote control PC interface via Ethernet LAN

#### PROGRAMMABLE FUNCTIONS





Welding Current Control



Arc Voltage Control (AVC)



Wire Feed



Rotation/Travel Control



Hot Wire Voltage Control



Oscillation

### **OPTIONAL FUNCTIONS**





Motorized Wire Manipulator



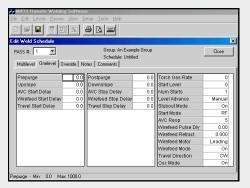
Camera Illumination

## MODEL 415 WDR PROGRAMMABLE MULTI-FUNCTION WELD POWER SUPPLY

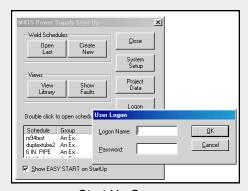
#### STANDARD SOFTWARE



- Single or multipass welding schedule programming
- Up to 100 levels in one pass and up to 100 individual passes
- Pulsed current, travel, wire feed, oscillation, and wire manipulator synchronization
- Stepped or spiral travel programming
- · Level programming in time or distance
- Data acquisition output
- Pre-programmed library of weld head definitions to reduce calibration and setup times
- User-modifiable programming field descriptions
- Multi-level password protection
- Bar graph presentation of real-time welding parameters
- Foreign language software versions
- 2 User programmable fault I/Os
- Weld Data Recording (WDR): recording and saving of weld data; exporting to a storage device in native or other formats; saving weld project data records as a single file



One Level Edit Screen



Start Up Screen

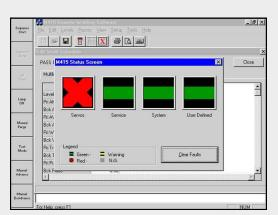
### OPTIONAL SOFTWARE



Remote operation and offline programming via a network

### SENSORS & FAULT MONITORS (

- Torch Gas Flow Sensor an analog flow sensor that monitors gas flow rate (CFH)
- Coolant Flow Sensors monitor coolant flow rate and create a Sequence Stop if below 0.2 GPM
- Coolant Level Sensor senses coolant level in reservoir and displays to the operator if the level is low
- Over Temperature Sensors located in critical assemblies, will create ALL STOP conditions if certain assemblies get too hot
- Ground Fault prevents Sequence Start or creates an ALL STOP condition if the work piece ground is not connected



System Status Screen

## **MODEL 415 WDR** PROGRAMMABLE MULTI-FUNCTION WELD POWER SUPPLY

#### WHAT'S INCLUDED



#### M415 WDR Package

- 1. M415 WDR remote pendant with 20 ft. cable (6m)
- 2. Pendant cable extension 50 ft. (15m)
- 3. Ground cable with 400A ground clamp 50 ft. (15m)
- 4. Weld head control cable 40 ft. (12m)
- 5. Weld head services cable 40 ft. (12m)

- 6. 10 ft. (3m) shielding gas hose
- **7.** Input power cable, 25 ft. (7,6m)
- 8. Keyboard
- 9. Heavy-duty, reusable shipping crate
- 10. Software package and operator manual

### COMPLEMENTARY PRODUCTS



Remote Vision System



Chart Recorder



Remote PC

### WELD HEADS



Model 2 Modular Welding System



Model 43 ID Pipe Weld Head



Model 52 Heavy-Duty Pipe Weld Head



Model 62 Configurable Pipe Weld Head

## **The Global Welding Company**

For further information please visit our website or contact us at 1-818-896-9556















Dynamic. Growing. Integrated.

### www.arcmachines.com

## www.theglobalweldingcompany.com

### **HEADQUARTERS**Arc Machines, Inc.

10500 Orbital Way Pacoima, CA 91331 U.S.A. Tel: +1 / 818 / 896 / 9556 Fax: +1 / 818 / 890 / 3724 sales@arcmachines.com

### **SOUTHWEST OFFICE** Arc Machines, Inc.

10650 Haddington Drive Houston, TX 77043 U.S.A. Tel: +1 / 818 / 896 / 9556 Fax: +1 / 818 / 890 / 3724 sales@arcmachines.com

#### GERMAN OFFICE Arc Machines GmbH

Markelsbach 2 D-53804 Much, Germany Tel: +49 / 2245 / 91680 Fax: +49 / 2245 / 916868 sales@arcmachines.de

#### UK OFFICE Arc Machines UK Limited

11 Low March Daventry, NN11 4SD, UK Tel: +44 / 1327 / 879606 Fax: +44 / 1327 / 315034 sales@arcmachines.co.uk

#### INDIA OFFICE

AMI India Pvt. Ltd. G O Square, "B" Building, 1st Floor, Aundh - Hinjewadi Road, Wakad Pune - 411033 MH, India Tel: +91 / 90110 / 24331 sales@arcmachines.com