FLEXIM PRODUCT OVERVIEW

Non-Intrusive, Clamp-On Ultrasonic Flow Meters and Process Refractometers



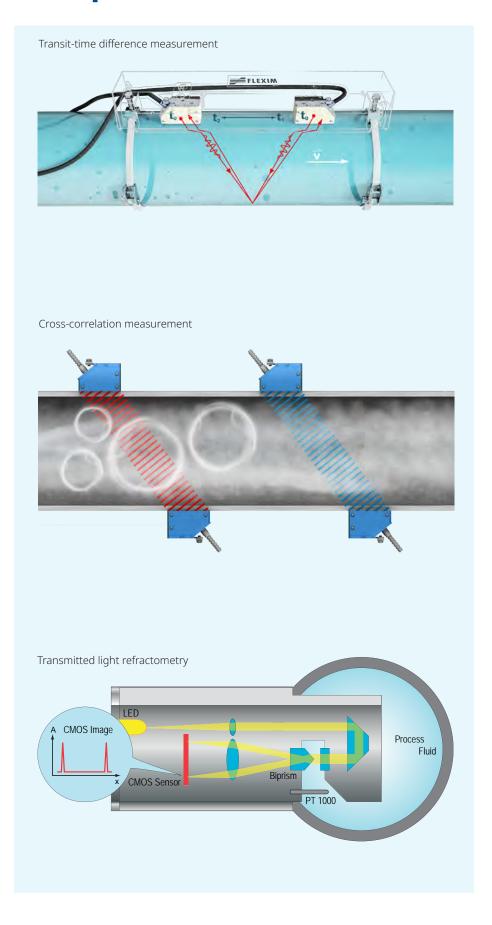


Measurement Principles

FLUXUS® measures the difference

FLUXUS® clamp-on ultrasonic systems determine the volume flow according to the transit-time difference method. Since the ultrasonic signal that is irradiated into the pipe is carried by the fluid flowing inside, a time delay occurs between the acoustic transit time both with and against the flow of direction. This time delay can be measured very accurately. The transmitter calculates the volumetric flow rate based on the parameters input for the pipe geometry and the physical properties of the fluid stored in the internal database.

The non-intrusive acoustic measuring method is inertia-free and is characterized by very high measuring dynamics in both flow directions. Clamp-on ultrasonic transducers are mounted on the outside of the pipe at a specific distance from each other which allows the meter to determine the sound speed in the fluid. This depends on the density. Combining density determination through measurement of the transit time and flow recording through transit-time difference measurement results in the mass flow rate. A particularly practical use for the non-intrusive measuring technique is the fact that the current output of liquid-based thermal consumers, e.g. heating or cooling systems, can be easily recorded.



Proven accuracy

The reliability and accuracy of measuring systems depend on the quality of their manufacturing and calibration. Consistent quality management according to DIN ISO 9001 is essential for Flexim, which has a calibration laboratory certified to ISO/IEC 17025:2018. Calibration is carried out on individual calibration equipment according to national standards. Flexim calibrates pairs of transducers and transmitters independently of one another so that the narrowly defined measurement uncertainties are always observed, regardless of which transducers are used with which transmitters.

Cross-correlation for high-temperature steam

Flexim has paved the way for the non-intrusive flow measurement of steam with clamp-on ultrasonic technology. High-temperature steam measurement at temperatures over 180 °C is based on a different measurement principle: cross-correlation measurement. Two ultrasonic transducer pairs are mounted onto the pipe at a specific distance to each other forming two gates. They send ultrasonic signals through the pipe. The modulation of the signals tracks turbulence characteristics of the steam flow. By cross-correlation of the modulation signals of both gates over time, FLUXUS® determines the steam's flow velocity. In conjunction with Flexim's patented WaveInjector® high-temperature sensor mounting device, this enables non-intrusive flow measurement of steam up to 630 °C.

Unique measurement principle

Flexim's process refractometer PIOX® R measures with transmitted light. The refraction measurement takes place directly in the fluid flow as opposed to indirectly at the boundary layer. This method is particularly reliable and not affected by deposits.

With PIOX® R, the refraction of two light beams is measured: the monochromatic measuring beam is refracted by a double prism in two different directions. The difference between the two resulting peaks is measured. The patented measuring method ensures stable measuring results, even in the event of temperature and pressure fluctuations in harsh process environments.

Progressive process analytics with PIOX®

Clamp-on ultrasonic technology can also be used for process analytical purposes. Non-intrusive measurement of sound speed with Flexim's PIOX® Sultrasonic systems makes it possible to identify and distinguish fluids as well as to determine density and concentration. The application range of non-intrusive process analytics extends from the food & beverages industry to concentration and mass flow measurement of acids in the chemical and fertilizer industries to product identification in the oil & gas industry.

Measurement of light refraction is a long-term established laboratory method for determining concentrations and quality control. Flexim's patented PIOX® R transmitted light refractometer brings laboratory accuracy into the process. Specially developed sensor designs ensure the best possible adaptation to the respective measuring task, whether in hygienic applications in the pharmaceutical sector or under the challenging conditions of the chemical industry.

If Flexim's acoustic and optical process analytical technologies are combined, multicomponent mixtures can also be analyzed accurately and reliably.



Measuring from the safe side

Flexim's FLUXUS® G gas flow meter series is the measurement system of choice wherever gas poses a hazard, be it is explosive, toxic, or chemically aggressive. Wetted flow meters would wear out quickly. Therefore, FLUXUS® G is used to measure the flow of natural gas, from the production well to the consumer.

Other typical applications include the flow measurement of gaseous ammonia in refrigeration plants or the flow measurement of process gases such as high-pressure ethylene or hydrogen chloride gas in the chemical industry.



Clamp-on ultrasonic transducers do not come into direct contact with the flowing media and never disturb the operability of the respective installation. As a result, FLUXUS® G is also the preferred solution when hygiene matters and availability is crucial, e.g. for measuring medical gases in hospitals, ultrapure gases in semiconductor and pharma applications or compressed air in productive environments.

As a leader in the field of non-intrusive flow measurement with ultrasonic technology, Flexim measurement devices have long-term experience in measuring hydrogen. With a new and sophisticated feature - the Dynamic Gas Meter - Flexim's gas flow meters FLUXUS® G are able to determine the standard volumetric flow rate of gases even with varying compositions, without chromatograph.









Meter type	High-performance flow meter for hazardous areas
Fluid	All gases
Inner pipe diameter	7 to 1600 mm
Pipe surface temperature	-200 to +630 °C
Pressure range	1 bar to unlimited
Flow velocity	0.01 to 35 m/s
Measurement uncertainty at the measuring point	± 1 to 2% MV ± 0.005 m/s
Repeatability	0.15% MV ± 0.005 m/s
Inputs	Current (Ex-ia optional), temperature (Ex-ia optional)
Outputs	Current (Ex ia optional), binary, frequency, HART (Ex ia optional), Foundation Fieldbus (Ex ia optional), Profibus PA (Ex ia optional), Modbus RTU, BACnet MSTP
Service interfaces	USB-C
Explosion protection / Approvals	Aluminum housing: ATEX/IECEx Zone 1, FM Class I Div. 1 Stainless steel housing: ATEX/IECEx Zone 1

	G800SR	G801SR	
Meter type	SIL 2 certified flow meter for hazardous areas	SIL 2 certified flow meter for hazar- dous areas in offshore environments	
Fluid	All g.	ases	
Inner pipe diameter	7 to 16	00 mm	
Pipe surface temperature	-40 to +240 °C		
Pressure range	1 bar to unlimited		
Flow velocity	0.01 to 35 m/s		
Measurement uncertainty at the measuring point	± 1 to 3% MV ± 0.01 m/s		
Repeatability	0.15% MV ± 0.01 m/s		
Inputs	None		
Outputs	Current, binary, pulse		
Service interfaces	RS232		
Explosion protection / Approvals	ATEX/IECEx Zone 1		

	G731	G731CA	
	EMERSON FLEXIN	EMERSON FLEXIM PRESCRIPTA Brown flow blair	
Meter type	High-performance flow meter	High-performance flow meter for compressed air and technical gases	
Fluid	All gases	Air, nitrogen, oxygen, helium, argon	
Inner pipe diameter	7 to 1600 mm	10 to 250 mm	
Pipe surface temperature	-40 to +240 °C	-40 to +130 °C	
Pressure range	1 bar to unlimited		
Flow velocity	0.01 to 35 m/s		
Measurement uncertainty at the measuring point	± 1 to 2% MV ± 0.005 m/s		
Repeatability	0.15 % MV ± 0.005 m/s		
Inputs	Current, temperature		
Outputs	Current, binary, pulse, frequency, HART, M-Bus, BACnet MSTP/IP, Modbus RTU/TCP, Profibus PA, Foundation Fieldbus		
Service interfaces	USB-C, LAN		
Explosion protection / Approvals	NonEx, ATEX/IECEx Zone 2 (FM Class I Div. 2 certification in progress)		

	G736	G704SR	
	EMERSON PLEMM		
Meter type	High-performance quad-beam flow meter	SIL 2 certified flow meter	
Fluid	All ga	ases	
Inner pipe diameter	7 to 160	00 mm	
Pipe surface temperature	-200 to +630 °C		
Pressure range	1 bar to unlimited		
Flow velocity	0.01 to 35 m/s		
Measurement uncertainty at the measuring point	± 1 to 2 % MV ± 0.005 m/s	± 1 to 3 % MV ± 0.01 m/s	
Repeatability	0.15 % MV ± 0.005 m/s	0.15 % MV ± 0.01 m/s	
Inputs	Current, temperature	None	
Outputs	Current, binary, pulse, frequency, HART, M-Bus, BACnet MSTP/IP, Modbus RTU/TCP, Profibus PA, Foundation Fieldbus	Current, binary, pulse	
Service interfaces	USB-C, LAN	RS232	
Explosion protection / Approvals	NonEx, ATEX Zone 2, FM Class I Div. 2	NonEx, ATEX/IECEx Zone 2, FM Class I Div. 2	

	G532CA	G601	G608
	G532 CA	PROPERTY OF ST	
Meter type	Flow meter for compressed air and technical gases	High-performance portable flow meter	High-performance portable flow meter for hazardous areas
Fluid	Air, nitrogen, oxygen, helium, argon	All g	ases
Inner pipe diameter	7 to 360 mm	7 to 16	00 mm
Pipe surface temperature	-40 to +130 °C	-40 to +	-200 °C
Pressure range	1 bar to unlimited		
Flow velocity	0.01 to 35 m/s		
Measurement uncertainty at the measuring point	± 1 to 2% MV ± 0.005 m/s		
Repeatability		0.15% MV ± 0.005 m/s	
Inputs	Current, temperature	Current, temperature, voltage	Temperature
Outputs	Current, binary, pulse, HART, frequency, M-Bus, BACnet MSTP/IP, Modbus RTU/TCP	Current, binary, frequency, pulse, Modbus RTU	Current, binary, frequency, pulse
Service interfaces	USB-C, LAN RS232		232
Explosion protection / Approvals	No	nEx	ATEX/IECEx Zone 2, FM Class I Div. 2



When sustainability matters

Ultrasonic transducers mounted on the outside of the pipe do not suffer wear and tear by any fluid and cannot become clogged by any particles. As a result, Flexim's FLUXUS® F liquid flow meters are a standard measuring instrumentation in countless chemical plants and Oil & Gas operations today.

More and more, FLUXUS® also becomes the preferred solution for presumably simple measuring tasks. A particularly useful application is the non-intrusive measurement of thermal energy flows, be it in district heating networks or in building automation.



FLUXUS® is also the ideal solution for applications in the water industry as it is easy to retrofit flow measurement points without any need to open the pipe. However, FLUXUS® proves to be impressive for two more reasons: Acoustic measurement shows an exceptional sensitivity to very low flow velocities (lying beyond the threshold of conventional wetted instrumentation) which makes it ideally suited for leakage monitoring.

The transducers of the FLUXUS® WD series - which have been specially designed for the needs of the water industry - have an IP68 protection rating and can be operated while permanently submerged. This means it is also possible to set up flow measuring points directly in the ground without having to set up a shaft structure.





	F831	H831	S831
Meter type	High-performance flow meter for hazardous areas	High-performance flow meter for standard volu- metric flow rate and API determination of hydro- carbons	High-performance flow meter for mass flow rate, concentration and density
Fluid	All liquids	Various hydrocarbons	All liquids
Inner pipe diameter		6 to 6500 mm	
Pipe surface temperature	-200 to +630 °C		
Flow velocity	0.01 to 25 m/s		
Measurement uncertainty at the measuring point	± 1% MV ± 0.005 m/s		
Repeatability	0.15% MV ± 0.005 m/s		
Inputs	Current (Ex-ia optional), temperature (Ex-ia optional)		
Outputs	Current (Ex-ia optional), binary, frequency, HART (Ex-ia optional), Foundation Fieldbus (Ex-ia optional), Profibus PA (Ex-ia optional), Modbus RTU, BACnet MSTP		
Service interfaces	USB-C		
Explosion protection / Approvals	Aluminum housing: ATEX/IECEx Zone 1, FM Class I Div. 1 Stainless steel housing: ATEX/IECEx Zone 1		

F808SR	F808LF
--------	--------



Meter type	SIL 2 certified flow meter for hazardous areas	High-performance extreme low flow meter for hazardous areas
Fluid	All lic	uids
Inner pipe diameter	6 to 6500 mm	10 to 240 mm
Pipe surface temperature	-200 to +630 °C	-40 to +130 °C
Flow velocity	0.01 to 25 m/s	Depending on pipe diameter
Measurement uncertainty at the measuring point	± 1% MV ± 0.01 m/s	Depending on pipe diameter
Repeatability	0.15% MV ± 0.01 m/s	Depending on application
Inputs	None	
Outputs	Current, binary, pulse	
Service interfaces	R232	
Explosion protection / Approvals	ATEX/IECEx Zone 1, FM Class I Div. 1	

	F801SR	F801LF
Meter type	SIL 2 certified flow meter for hazardous areas in offshore environments	High-performance extreme low flow meter for hazardous areas in offshore environments
Fluid	All lic	quids
Inner pipe diameter	6 to 6500 mm	10 to 240 mm
Pipe surface temperature	-200 to +630 °C	-40 to +130 °C
Flow velocity	0.01 to 25 m/s	Depending on pipe diameter
Measurement uncertainty at the measuring point	± 1.2% MV ± 0.01 m/s	Depending on pipe diameter
Repeatability	0.15% MV ± 0.01 m/s	Depending on pipe diameter
Inputs	None	
Outputs	Current, binary, pulse	
Service interfaces	RS232	
Explosion protection / Approvals	ATEX/IECEx Zone 1	

	F731	S731	
	EMERSON FLEXIM History Flexible Ultraces fine Wafe	THE EMERSON FLEXIM POR 193 (Mesoner from Mater	
Meter type	High-performance flow meter	High-performance mass flow rate, density and concentration meter	
Fluid	All li	quids	
Inner pipe diameter	6 to 6500 mm		
Pipe surface temperature	-200 to +630 °C		
Flow velocity	0.01 to 25 m/s		
Measurement uncertainty at the measuring point	± 1% MV ± 0.005 m/s		
Repeatability	0.15% MV ± 0.005 m/s		
Inputs	Current, temperature		
Outputs	Current, binary, pulse, frequency, HART, M-Bus, BACnet MSTP/IP, Modbus RTU/TCP, Profibus PA, Foundation Fieldbus		
Service interfaces	USB-C, LAN		
Explosion protection / Approvals	NonEx, ATEX/IECEx Zone 2 (FM Class I Div. 2 certification in progress)		

	H731	F721LF	F731TE
	EMESON FLEXM	FLUXUS	EMESSON FLEXMA
Meter type	Hydrocarbon standard volumetric flow rate and API determination meter	Extreme low flow meter	High-performance thermal energy and flow meter
Fluid	Various hydrocarbons	All liquids	Water, water-glycol, typical heat transfer fluids
Inner pipe diameter	6 to 6500 mm	10 to 240 mm	32 to 1000 mm
Pipe surface temperature	-200 to +630 °C	-40 to +130 °C	-40 to +240 °C
Flow velocity	0.01 to 25 m/s	Depending on pipe size	0.01 to 25 m/s
Measurement uncertainty at the measuring point	± 1% MV ± 0.005 m/s	± 1% MV ± 0.0006 m/s	± 1% MV ± 0.005 m/s
Repeatability	0.15% MV ± 0.005 m/s	0.15% MV ± 0.0006 m/s	0.15% MV ± 0.005 m/s
Inputs	Temperature, voltage	Current, temperature, voltage, binary	Temperature
Outputs	Current, binary, pulse, frequency, HART, M-Bus, BACnet MSTP/IP, Modbus RTU/TCP, Profibus PA, Foundation Fieldbus		
Service interfaces	USB-C, LAN	USB, LAN	USB-C, LAN
Explosion protection / Approvals	NonEx, ATEX/IECEx Zone 2, (FM Class I Div. 2 certifica- tion in progress)	NonEx	NonEx, ATEX/IECEx Zone 2, (FM Class I Div. 2 certifica- tion in progress)



Meter type	High-performance water flow meter	SIL 2 certified flow meter
Fluid	Water	All liquids
Inner pipe diameter	10 to 6500 mm	6 to 6500 mm
Pipe surface temperature	-40 to +130 °C	-200 to +630 °C
Flow velocity	0.01 to 25 m/s	0.01 to 25 m/s
Measurement uncertainty	± 1% MV ± 0.005 m/s	± 1.2% MV ± 0.01 m/s
Repeatability	0.15% MV ± 0.005 m/s	0.15% MV ± 0.01 m/s
Inputs	Current	None
Outputs	Current, binary, pulse, frequency, HART, Modbus RTU/TCP, BACnet MSTP/IP, M-Bus, Profibus PA, Foundation Fieldbus	Current, binary, pulse
Service interfaces	USB-C, LAN	RS232
Explosion protection / Approvals	NonEx	NonEx, ATEX/IECEx Zone 2, FM Class I Div. 2

	F736	H736	
		EMERSON FLEXIM	
Meter type	High-performance quad-beam flow meter	High-performance quad-beam flow- meter for standard volumetric flow rate and API determination of hydro- carbons	
Fluid	All liquids	Various hydrocarbons	
Inner pipe diameter	6 to 6500 mm		
Pipe surface temperature	-200 to +630 °C		
Flow velocity	0.01 to 25 m/s		
Measurement uncertainty	± 1% MV ± 0.005 m/s		
Repeatability	0.15% MV ± 0.005 m/s		
Inputs	Current, temperature		
Outputs	Current, binary, pulse, frequency, HART, M-Bus, BACnet MSTP/IP, Modbus RTU/TCP, Profibus PA, Foundation Fieldbus		
Service interfaces	USB-C, LAN		
Explosion protection / Approvals	NonEx, ATEX Zone 2, FM Class I Div. 2		

	F532WD	F532TE	F532SC
	FSSZWO	FLEXIM	FEST SC.
Meter type	Flow meter for water	Flow meter for thermal energy measurement	Flow meter for semiconductor industry
Fluid	Water	Water and water/glycol mixtures	Water and aqueous solutions
Inner pipe diameter	10 to 2	400 mm	8 to 51 mm
Pipe surface temperature	-40 to	+130 °C	-20 to +100 °C
Flow velocity	0.01 to 25 m/s		
Measurement uncertainty at the measuring point	± 1% MV ± 0.005 m/s		
Repeatability	0.15% MV ± 0.005 m/s		
Inputs	None Temperature		None
Outputs	Current, binary, pulse, frequency, HART, M-Bus, BACnet MSTP/IP, Modbus RTU/TCP		
Service interfaces	USB-C, LAN		
Explosion protection / Approvals	NonEx		

	F401	F601	F608	
		Parameter (200 tops opt 3 f) Parameter (3		
Meter type	Portable water flow meter	High-performance portable flow and thermal energy meter	High-performance portable flow and thermal energy meter for hazardous areas	
Fluid	Water	All liquids		
Inner pipe diameter	40 to 4700 mm	6 to 6500 mm		
Pipe surface temperature	-40 to +100 °C	-200 to +630 °C		
Flow velocity	0.01 to 25 m/s			
Measurement uncertainty at the measuring point	2% MV ± 0.01 m/s	± 1% MV ± 0.005 m/s		
Repeatability	0.25% MV ± 0.01 m/s	$MV \pm 0.01 \text{ m/s}$ 0.15% MV $\pm 0.005 \text{ m/s}$		
Inputs	None	Current, temperature, voltage	Temperature	
Outputs	Current, binary, pulse	Current, binary, pulse, frequency, Modbus RTU	Current, binary, pulse, frequency	
Service interfaces	RS232			
Explosion protection / Approvals	NonEx ATEX/IECEx Zone 2, FM Class I Div. 2			



Portable and permanent

FLUXUS® G ST-LT is Flexim's ultrasonic flow meter series for non-intrusive flow measurement of saturated steam at temperatures up to 180 °C. Flexim's low-temperature steam flow meters work according to the transit-time difference principle. They show excellent measuring dynamics making it possible to detect even the smallest steam quantities without any need to increase flow velocity by reducing the pipe diameter.


FLUXUS® G601 ST is the world's only portable steam flow meter. As it can also measure liquids, gases, compressed air and heat, it is a veritable multitool for maintenance and energy managers.



FLUXUS® G ST-HT was specially developed for high-temperature steam applications. The ultrasonic system works according to the cross-correlation principle and extends the application range of non-intrusive steam measurement technology to temperatures up to 630 °C.

Like all other FLUXUS® flow meters, the high-temperature steam systems work with clamp-on ultrasonic transducers which are mounted onto the outside of the pipe. FLUXUS® G ST-HT is therefore the ideal solution where uninterrupted production and supply are crucial.





G831ST-HT	G831ST-LT

Meter type	High temperature steam mass flow meter for hazardous areas	Low temperature steam mass flow meter for hazardous areas		
Measurement principle	Cross-correlation principle	Transit time difference		
Fluid	Saturated and superheated steam			
Inner pipe diameter	10 to 900 mm	23 to 1000 mm		
Pipe surface temperature	100 to 630 °C	135 to 180 °C		
Pressure range	1 to 220 bar	3 to 10 bar		
Flow velocity	Flow velocities at Re > 60,000	0.01 to 60 m/s		
Measurement uncertainty at measuring point	±3 to 4% MV ± 1 to 2% MV ± 0.005 m/s			
Repeatability	1% MV	0.15% MV ± 0.005 m/s		
Inputs	Current, temperature			
Outputs	Current (Ex ia optional), binary, frequency, HART (Ex ia optional), Foundation Fieldbus (Ex ia optional), Profibus PA (Ex ia optional), Modbus RTU, BACnet MSTP			
Service interfaces	USB-C, LAN			
Explosion protection / Approvals	Aluminum housing: ATEX/IECEx Zone 1, FM Class I Div. 1 Stainless steel housing: ATEX/IECEx Zone 1			

	G731ST-HT	G731ST-LT		
	EMISON FLORE THE PART OF THE	ENTRACON PLANS AND PLANS A		
Meter type	High temperature steam mass flow meter	Low temperature steam mass flow meter		
Measurement principle	Cross-correlation principle	Transit time difference		
Fluid	Saturated and superheated steam			
Inner pipe diameter	10 to 900 mm	23 to 1000 mm		
Pipe surface temperature	100 to 630 °C	135 to 180 °C		
Pressure range	1 to 220 bar	3 to 10 bar		
Flow velocity	Depending on the application	0.01 to 60 m/s		
Measurement uncertainty at measuring point	± 1% MV (Re > 60,000) ± 3% MV (Re 10 000 to 60,000)	± 1 to 3% MV ± 0.005 m/s		
Repeatability	1% MV	0.3% MV ± 0.005 m/s		
Inputs	Current, temperature			
Outputs	Current, binary, pulse, frequency, HART, M-Bus, BACnet MS/TP, Modbus RTU, Profibus PA, Foundation Fieldbus			
Service interfaces	USB-C, LAN			
Explosion protection / Approvals	NonEx, ATEX/IECEx Zone 2 (FM Class I Div. 2 certification in progress)			

	G532ST-LT	G601ST	G608ST	
	FLEXIM 6552 ST-LIT	PROTIES OF A Paranter		
Meter type	Mass flow rate meter for low temperature steam	Portable mass flow meter for low temperature steam	Portable mass flow meter for low temperature steam for hazardous areas	
Measurement principle		Transit time difference		
Fluid	Sa	Saturated and superheated steam		
Inner pipe diameter	23 to 400 mm	23 to 1000 mm	45 to 1000 mm	
Pipe surface temperature	135 to 180 °C			
Pressure range	3 to 10 bar			
Flow velocity	0.01 to 60 m/s			
Measurement uncertainty at the measuring point	± 1 to 3% MV ± 0.005 m/s			
Repeatability	0.15% MV ± 0.005 m/s			
Inputs	Temperature	Current, temperature, voltage	Temperature	
Outputs	Current, binary, pulse, HART, frequency, M-Bus, BACnet MSTP/IP, Modbus RTU/TCP	Current, binary, frequency, pulse, Modbus RTU	Current, binary, pulse	
Service interfaces	USB-C, LAN RS232			
Explosion protection / Approvals	NonEx ATEX/IECEx Zone 2			



Laboratory accuracy in the process

Refractometry – in other words, the measurement of light refraction – has proven itself as a method of analytics in the laboratory time and time again. Flexim's PIOX® R process refractometer transfers laboratory accuracy into the process. In contrast to laboratory refractometers, PIOX® R measures using the transmitted light method patented by Flexim. With a reproducibility of the refractive index nD 0.00002, very precise concentration measurements can be achieved.

Furthermore, the monochromatic measuring beam is refracted by a biprism in two different directions which means the refraction of two light beams can be measured. The difference between the two resulting peaks is measured. The patented measuring method ensures stable measuring results, even in case of temperature and pressure fluctuations in harsh process environments.



Design follows function

The PIOX® R comes in two versions, tailored to the requirements of various industries: PIOX® R500-MH and PIOX® R500-MC.

PIOX® R500-MH was developed specifically for applications that require the highest level of purity and hygiene. The sensor unit is characterized by its cavity-free design which effectively prevents impurities from accumulating.

PIOX® R500-MC was developed specifically for applications in the chemical industry. The sophisticated design and high-quality materials ensure operational safety even under challenging conditions, e.g. when measuring highly aggressive fluids as well as in potentially explosive areas.



Transmitter	R721			R532
	FLE	XIM		FLEXIM
Transmitter housing material	Stainless steel 316L (1	.4404)	Alumi	num (powder coated)
Explosion protection and approvals	NonEx, ATEX/IECEx Z FM Class I Div. 2			NonEx
Inputs	current (4 to 20 mA), bina	ry, voltage		None
Outputs			: current (4 to 20 mA), odbus RTU, binary	
	R500 MH	R500 I		R500 MC TF
Sensor	High-performance refractometer for food and beverage industry	High-perf refracton process i	neter for	High-performance refractometer for chemical industry
Measurement range	nD: 1.3 to 1.7, °Brix: 0 to 100			
Measurement uncertainty at measuring point	nD: 0.0002 (corresponds to: 0.1 °Brix, 0.1 w%)			
Repeatability	nD: 0.00002 (corresponds to: 0.01 °Brix, 0.01 w%)			
Wetted parts materials	Stainless steel 316L (1.4404)	Stainless steel (1.4571)	316Ti	PTFE carbon-fiber reinforced bulk material
Operating temp. (fluid)	-20 to +150 °C		-20 to +120 °C	
Fluid pressure	PN 10	PN16, on requ	est PN40	PN 10
IP protection	IP67			
Explosion protection / Approvals	NonEx, ATEX/IECEx Zone 0/1, FM Class I Div. 1			
Process connection	Varivent, Tri-Clamp DIN/ANSI flange, flow cell			

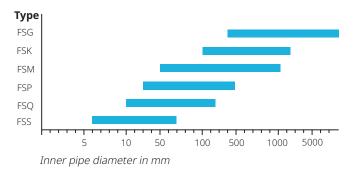
The images in the product overview might show slight differences to the existing products.



Fundamentally flexible


Flexim always offers the most suitable transducer for the application. Flexim has developed two transducer technologies in order to ensure the highest possible measuring accuracy even in challenging environments: shear wave transducers with a focused signal insertion for measuring liquids and Lamb wave transducers with a wide signal insertion in the fluid for measuring the flow of gases. Our transducer portfolio covers a pipe diameter range from 6 millimeters to over 6 meters.

Shear wave transducers for liquids







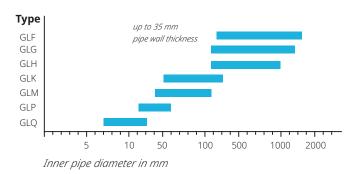





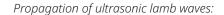
Certified accuracy


All transducer pairs delivered by Flexim are specially paired at the factory and have integrated temperature compensation according to ANSI/ASME MFC-5.1-2011, ensuring the highest zero-point stability and measurement accuracy. In order to guarantee measurements with long-term stability in harsh industrial environments, the transducers and cable connections are made of stainless steel and are available in explosion-proof designs.

Lamb wave transducers for gases











Fit for purpose

Whether for quick installations during temporary measurement or for permanent installations, for large pipes or small tubes: Flexim offers the right transducer mounting fixture for different applications.

Variofix transducer systems offer the best stability: the sturdy mounting devices ensure the ultrasonic transducers are positioned precisely at all times. Variofix L is the standard transducer mounting fixture for permanent installation. Variofix C provides optimum protection even under the harshest conditions. Under the stainless-steel cover, the measuring point is permanently protected from external influences, from wind and weather as well as from mechanical damage.





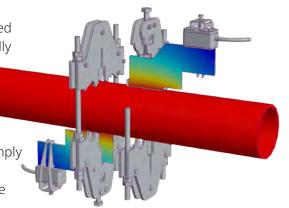


When the going gets tough


Flexim invented the WaveInjector® for extreme temperatures. The patented transducer mounting device separates the ultrasonic transducers thermally from the pipe thereby extending the application range of non-intrusive clamp-on ultrasonic technology to temperatures of -200 to +630 °C.

So much heat is radiated or absorbed via its metallic coupling plates that the temperature of the transducer clamping fixture lies within the working range of the ultrasonic transducers. The WaveInjector® is also simply mounted on the outside of the pipe without having to open the pipeline.

Since it is a purely mechanical arrangement, the WaveInjector® can also be used in potentially explosive areas.



Temperature profile of the WaveInjector®







Efficient device and data management, easy reporting

Flexim offers for its FLUXUS® flow meters and PIOX® process analytics systems a powerful software package for data management, visualisation, statistical analysis and reporting: FluxDiag.

FluxDiag offers useful features for parameterising the transmitters, such as real-time monitoring and remote access to the measuring device. The user-friendly software enables users to efficiently manage large amounts of data as well as a large number of installed measurement systems. In addition, FluxDiag provides many options for easy visualisation of measurement data and thus serves as an excellent tool for an in-depth understanding of the processes taking place. The statistical functions of FluxDiag allow further indepth evaluation of the measurement data.

Furthermore, FluxDiag contains useful assistance functions for the comfortable and visually appealing creation of reports. A variety of report templates are available and allow easy customisation by the user.

For flow experts, FluxDiag is an extremely powerful tool for analysing and continuously monitoring signal quality and its change over time, e.g. through the Compare View function. With the remote signal snapshot tool, this can even be done while the process is running. Remote reading and evaluation of the signals enables process diagnosis in real time.





Easy check, evaluation and documentation of metering performance

Advanced Meter Verification (AMV) allows you to check the health of your FLUXUS® in depth directly at the measuring point without the need of process interruption. This saves cost while ensuring the performance of the measurement.

AMV helps you to ensure that your FLUXUS® measuring system meets your measurement requirements. The continuous acquisition and permanent storage of diagnostic values by the transmitter enables regular verification. Based on this data, maintenance can be planned, and unexpected failures can be avoided.

The acoustic measurement technology provides meaningful diagnostic values that can be used to reliably assess the measurement quality. AMV reads this diagnostic data and compares it with an initial reference state stored in the transmitter. This gives the user the assurance that the flow measurement is working properly. If the measurement quality deteriorates, this is clearly indicated in the verification report.

Trend analysis enables the predictive planning of maintenance work.

Unexpected failures can therefore be avoided.

The easy and convenient onsite measurement validation minimizes the effort for calibration and maintenance. It requires no interruption of measurement and does not interfere with process operation. AMV is intuitive to use and can be carried out by the user or by Flexim service technicians.









The Emerson logo is a trademark and service mark of Emerson Electric Co. FLUXUS®, PIOX® and WaveInjector® are registered trademarks of one of the Emerson family of companies. All other marks are the property of their respective owners.

© 2024 Emerson Electric Co.

All rights reserved.

For more information, visit

Emerson.com/Flexim

BUPOVV1-2EN 0924



